

INPROTEC IRT




THERMAL IMAGING TEMPERATURE SENSOR

FLIR A35/A65™

The FLIR Ax5-Series of thermal imaging temperature sensors offers comprehensive visual temperature monitoring for process control and quality assurance applications as well as condition monitoring and fire prevention. The A35 and A65 integrate seamlessly into existing systems and are the only thermal imaging temperature sensors on the market to provide temperature linear output through GenlCam™ compliant software.


www.flir.com/automation



VISUALIZE HEAT

These non-contact temperature sensors are enhanced with thermal imaging


- Detect temperature differences as small as 50 mK
- Choose the right field of view for your measurement area, from wide (90°) to narrow (6.2°)
- Measures accurately in conditions up to 140°F (60°C)



COMMUNICATE DATA SEAMLESSLY

Stream temperature linear output through $\mathsf{GenlCam^{TM}}$ compliant software

- Integrate easily with Cognex, National Instruments, and other top machine vision systems
- Stream thermal images at up to 60 Hz directly to your system, for instant data analysis
- Synchronize cameras for stereoscopic applications



DESIGNED TO FIT YOUR APPLICATIONS

Get more out of your data with advanced analysis tools

- Compact size makes for easy installation in electrical cabinets and other small spaces.
- Offering the stability of a GigE Vision lockable connector, and the flexibility of Power over Ethernet (PoE)
- Ideal for any environment, the cameras' robust design can withstand harsh conditions

SPECIFICATIONS



Image and Optical Data	A35	A65	Environ
IR Resolution	320 x 256	640 x 512	Operating
Thermal Sensitivity/NETD	<0.05°C @ 30°C (86°F) / 50 mK		Storage Te
Image Frequency	60 Hz 30 Hz		
Focus	Fixed		Humidity (Storage)
Detector Data			EMC
Detector Type	Uncooled VOx microbolometer		
Spectral Range	7.5 – 13 μm		Encapsula
Detector Pitch	17 μm	17 μm	DI :
Detector Time Constant	12 ms (typical)		Physica
Measurement			Camera S
Object Temperature Range	-25°C to 100°C (-13°F to 212°F) -40°C to 550°C (-40°F to 1022°F	-)	
Accuracy	$\pm 5^{\circ}$ C ($\pm 9^{\circ}$ F) or 5% of reading		
Ethernet			
Ethernet Type	Gigabit Ethernet, control and image		
Ethernet Standard, Connector	IEEE 802.3, RJ-45		
Ethernet Communication	GigE Vision ver. 1.2, Client API GenICam compliant		Tripod Mo
Ethernet Image Streaming	8-bit monochrome @ 60 Hz	8-bit monochrome @ 30 Hz	Base Moi
	Signal linear/DDE; Automatic/Manual; Flip H&V		
Bit Rate	14-bit 320 x 256 @ 60 Hz	14-bit 640 × 512 pixels @ 30 Hz	Housing N
	Signal linear/DDE; Temperature linear		Packag
	GigE Vision & GeniCam compatible		
Ethernet Power	Power over Ethernet, PoE IEEE 802.3af class 0 power		
Ethernet Protocols	TCP, UDP, ICMP, IGMP, DHCP, Giç	gEVision	
Digital Input/Output	'		Part Nu
Digital Input	1× opto-isolated, "0" <1.2 VDC, "1" = 2-25 VDC		73309-0
Digital Output	1× opto-isolated, 2–40 VDC, max. 185 mA		83225-0
Digital I/O, Isolation Voltage	500 VRMS		83213-0
Digital I/O, Supply Voltage	2 – 40 VDC, max 200 mA		83207-0
Digital I/O, Connector Type	12-pole M12 connector (shared with digital synchronization and external power)		83250-0 83209-0
Synchronization In	Frame Synch In to control camera 1x, non-isolated		
Synchronization In Type	LVC Buffer @ 3.3 V,"0" <0.8 V,"1" >2.0 V		73413-0
Synchronization Out	Frame Synch Out to control another FLIR Ax5 unit 1x, non-isolated		73513-0
Synchronization Out Type	LVC Buffer @ 3.3 V,"0" = 24 MA max,"1" = -24 mA max		75050-0
Digital Synchronization Connector Type	2-pole M12 connector (shared with Digital I/O and External power)		75025-0 75013-0
Power System	A35 A65		75010-0°
External Power Operation	12/24 VDC, < 3.5 W nominal < 6.0 W absolute max		75007-0
External Power Connector Type	12-pole M12 connector (shared with Digital I/O and Digital Synchronization)		
Voltage	Allowed range 10 – 30 VDC		

Environmental Data			
Operating Temperature Range	-15°C to 60°C (5°F to 140°F)		
Storage Temperature Range	-40°C to 70°C (-40°F to 158°F)		
Humidity (Operating and Storage)	IEC 60068-2-30/24 h 95% relative humidity 25°C to 40°C (77°F to 104°F)		
EMC	EN 61000-6-2 (Immunity), EN 61000-6-3 (Emission), FCC 47 CFR Part 15 Class B (Emission)		
Encapsulation/Bump/Vibration	IP 40 (IEC 60529), 25 g (IEC 60068-2-27), 2 g (IEC60068-2-6), MILSTD810G		
Physical Data			
Camera Size (L x W x H)	7.5, 9, and 13 mm lenses: 104.1 \times 49.6 \times 46.6 mm (4.1 \times 1.9 \times 1.8 in) 25 mm lens: 107.8 \times 49.6 \times 46.6 mm (4.2 \times 1.9 \times 1.8 in)		
	A35 w/ 50 mm lens: 141.1 × 58.4 × 58.4 mm (5.7 × 2.3 × 2.3 in)	A65 w/ 50 mm lens: 144.1 × 58.4 × 58.4 mm (5.7 × 2.3 × 2.3 in)	
		A65 w/ 100 mm lens: 196.4×82.0×82.0 mm (7.7×3.2×3.2 in)	
Tripod Mounting	UNC ¼"-20 (three sides)		
Base Mounting	4 × M3 thread mounting holes (bottom)		
Housing Material	Magnesium and aluminum		
Packaging	'		
Contents	Thermal imaging camera with lens, base support, printed documentation (some models include focus adjustment tool)		
Part Number	Camera		
73309-0102	FLIR A35 f=9 mm with SC kit		
83225-0101	FLIR A35 FOV 13 (60 Hz)		
83213-0102	FLIR A35 FOV 25 (60 Hz)		
83207-0102	FLIR A35 FOV 45 (60 Hz)		
83250-0101	FLIR A35 FOV 6.5 (60 Hz)		
83209-0102	FLIR A35 FOV 69 (30 Hz)		
73413-0102	FLIR A65 f=13 mm with SC kit (30 Hz)		
73513-0102	FLIR A65 f=13 mm with SC kit (7.5 Hz)		
75050-0101	FLIR A65 FOV 12.4 (30 Hz)		
75025-0101	FLIR A65 FOV 25 (30 Hz)		
75013-0101	FLIR A65 FOV 45 (30 Hz)		
75010-0101	FLIR A65 FOV 6.2 (30 Hz)		

 $Specifications \ are \ subject \ to \ change \ without \ notice. \ For \ the \ most \ up-to-date \ specs, \ go \ to \ www.flir.com$

Per maggiori informazioni contattare:



INPROTEC IRT S.r.I.

Via Bizet, 44

20092 Cinisello Balsamo (MI)

Tel. 02 - 66.59.59.77

e-mail: infrared@inprotec-irt.it
web: www.inprotec-irt.it

www.flir.com NASDAQ: FLIR

FLIR A65 FOV 90 (30 Hz)

Equipment described herein is subject to US export regulations and may require a license prior to export. Diversion contrary to US law is prohibited. Imagery for illustration purposes only. Specifications are subject to change without notice. ©2019 FLIR Systems, Inc. All rights reserved. Rev. 11/19

17-1683-INS-AUT

